
# 49th Annual Conference West Virginia Municipal League



## 10 YEARS ON: REVIEWING A DECADE OF MUNICIPAL HOME RULE IN WEST VIRGINIA


presented by
Secretary Dave Hardy
West Virginia Department of
Revenue

Waterfront Place Hotel - Morgantown,

## **WV Municipal Home Rule Board**



Dave Hardy, Esq. Chair, Governor Justice Designee



Mr. Brian Jones Labor Representative (AFL-CIO)



Mr. Mark Polen - Representing the Business and Industry Council



Mr. Chris Fletcher -Representing the American Institute of Certified Planners -WV Chapter



Wesley White, Esq.
Designee, Director of
WV Development
Office



Senator Ed Gaunch, Chair Senate Gov Org Committee Ex Officio Non-voting Member



Delegate Gary Howell, Chair House of Delegates Gov Org Committee Ex Officio Non-voting


#### 34 of WV's 231 Municipalities are Home Rule Cities

Municipality	Class	Population*	Admitted
Auburn	IV	90	2016
Beckley	Ш	16,404	2015
Bluefield	II	9,869	2014
Bridgeport	Ш	8,635	2008
Buckhannon	Ш	5,529	2014
Charles Town	Ш	5,957	2014
Charleston	I	47,929	2008
Clarksburg	II	15,621	2014
Dunbar	Ш	7,338	2014
Elkins	Ш	7,047	2015
Fairmont	II	18,467	2014
Follansbee	Ш	2,765	2016
Grafton	III	5,077	2015
Harpers Ferry	IV	281	2015
Huntington	II	47,079	2008
Lewisburg	Ш	3,907	2016
Martinsburg	II	17,404	2014

Municipality	Class	Population	Admitted
Milton	Ш	2,612	2014
Morgantown	Ш	30,547	2014
Moundsville	III	8,494	2015
New Cumberland	IV	1,050	2016
Nitro	III	6,561	2014
Oak Hill	Ш	8,338	2015
Parkersburg	Ш	30,096	2014
Princeton	Ш	5,822	2015
Ranson	III	5,173	2014
Shepherdstown	IV	1,802	2016
Shinnston	Ш	2,129	2014
South Charleston	Ш	12,493	2014
St. Albans	Ш	10,265	2015
Vienna	II	10,370	2014
Weirton	II	18,685	2014
Weston	Ш	3,971	2016
Wheeling	II	27,066	2008
TOTAL	-	354,333	-

<sup>\*</sup> Year Admitted to Home Rule Pilot Program

33 WV municipalities have addressed local problems and improved government services under the Home Rule Pilot.\* Program.\*



\*Auburn has not adopted any initiatives since its Home Rule Plan was approved in 2016.

- 1. 28 municipalities impose a 1% local sales tax;
- 2. 17 municipalities have adopted ordinances to:
  - a. Issue on-the-spot citations for public nuisance, health, and safety code violations;
  - b. Permit Sunday Brunch alcohol sales\*\*;
  - c. Sell municipal property without an auction; and
  - d. Manage blighted and vacant properties;



<sup>\*</sup>This is not a comprehensive list of all approved Home Rule initiatives \*\*The St. Albans Sunday Brunch ordinance is not yet in effect.

- 3. 16 municipalities now file liens for certain municipal expenses:
  - a. Demolition expenses;
  - b. Abate public nuisances; and
  - c. Mitigate health and safety code violations;
- 4. 10 municipalities approve intergovernmental agreements by resolution;
- 5. 8 municipalities have revised Civil Service policies:
  - a. Police and Fire
  - b. Boards and Commissions



- 6. 6 municipalities have ordinances addressing community enhancement and economic development issues;
- 7. 11 municipalities adopted ordinances regarding municipal fees:
  - a. Charge fees for fire services outside municipality; and b. Municipal court fees;
- 8. 6 municipalities have ordinances regarding procurement of architectural and engineering services.
- 9. 5 municipalities have the authority to increase spending to promote municipalities (e.g., tourism expenses);

- 10. 3 municipalities have ordinances addressing zoning, and annexation issues;
- 11. 3 municipalities can address traffic issues involving State routes; and
- 12.4 municipalities have simplified municipal licensing procedures.



# 28 out of 34 Home Rule Municipalities Have a 1% Local Sales Tax

Municipality	FY2018 Distribution
Beckley	\$ 5,638,938.87
Bluefield	\$ 608,696.54
Bridgeport	\$ 4,091,982.76
Charles Town	\$ 933,107.75
Charleston	\$ 14,645,845.84
Clarksburg	\$ 4,035,590.74
Dunbar	\$ 724,927.42
Elkins	- 0 -
Fairmont	\$ 1,907,846.54
Follansbee	\$ 224,507.55
Grafton	\$ 576,729.02
Harpers Ferry	\$ 140,371.21
Huntington	\$ 6,598,600.57
Martinsburg	\$ 4,195,975.16

Municipality	FY2018 Distribution
Milton	\$479,926.96
Moundsville	\$ 1,132,406.33
New Cumberland	\$ 61,345.17
Nitro	\$ 1,578,613.82
Parkersburg	\$ 6,029,731.61
Princeton	\$ 713,816.46
Ranson	\$ 1,328,471.00
Shepherdstown	\$ 147,647.15
South Charleston	\$ 4,439,745.29
St. Albans	\$ 844,067.10
Vienna	\$ 3,506,648.27
Weirton	\$ 2,693,058.25
Weston	\$ 52,621.00
Wheeling	\$ 4,981,656.69
TOTAL	\$72,312,875.07

#### **Local Sales Tax Trivia**

- 1. 1/3 of all sales subject to WV sales tax include a 1% local sales tax.
- 2. Morgantown and Shinnston are authorized to impose a local sales tax but have not done so.
- 3. The total population of Home Rule municipalities is 354,333, which is 19.5% of the total State population (*i.e.*, 1,815,857)
- 4. Weston is the first Home Rule municipality to implement a local sales tax on January 1, as authorized by an emergency rule.
- 5. These municipalities have imposed a local sales taxes under § 8-13C-4:
  - Athens

- Moorefield
- Sistersville

- Bolivar
   Pennsboro
- Thomas

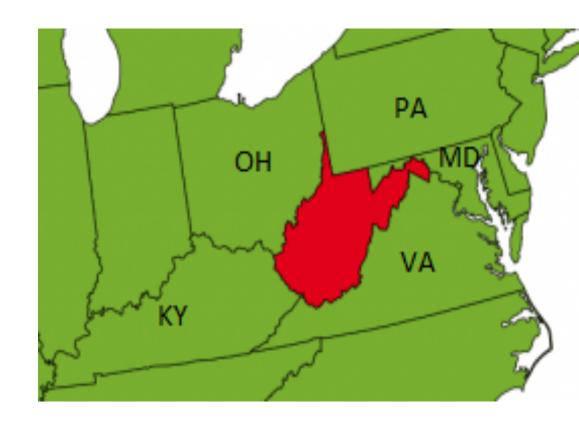
- Davis
- Quinwood
- Wayne

- Elizabeth
- Romney
- White Hall


- Harrisville
- Rupert

## **Bordering States with Local Sales Tax**

- Kentucky No
- Maryland No
- Ohio Statewide (1%-2.25%)
- Pennsylvania Allegheny County (1%); Philadelphia County (2%)
- Virginia Statewide (1%- 1.7%)



# **QUESTIONS?**





## Thank You!

For Information Contact:

Allen Prunty Deputy Secretary and General Counsel

WV DEPARTMENT OF REVENUE allen.r.prunty@wv.gov (304) 558-1017